HYUNDAI SEASALL L13-SERIES 700PS [515kW] acc. to ISO 3046



12.7 Liter Light Duty Commercial Engine

The Electronic Unit Injection system delivers 700PS and 245kg·m of torque from the 12.7 liter in-line 6 cylinder engine.

The robustly-designed unit was specifically conceived as a light duty engine with the ability to serve the professional and commercial markets. It has stable performance at high load and responds well to sudden load changes.

Excellent power and torque in a wide rpm range proves Hyundai SeasAll's diesel development capabilities are world-class and beats the performance of competition's comparable models. Economy is assured by the state-of-the-art fuel management system featuring electronic unit injectors (EUI).

Technical Descriptions

Engine

- 6 cylinder in-line, 24-valve OHC
- Cast iron cylinder block and cylinder head
- Gallery oil-cooled long lasting mono steel
 pistons
- Integrated water jacket
- Single serpentine belt system
- Drive belt auto tensioner

Engine Mounting

• Adjustable engine mounts (Optional)

Lubrication System

- Gear-driven engine oil pump
- Closed system with forced feeding
- Integrated oil-cooler in cylinder block
- Easily exchangeable oil filter cartridge
- Eco type oil filter

Scope of Supply

- Washable auxiliary cyclone oil filter
- Electric oil extraction pump

Fuel System

- Electronic Unit Injector (EUI)
- Gear-driven fuel pump
- Electronically controlled injection timing
- Fine fuel filter and water separator
- High pressure six-hole injector nozzles

Electrical System

- 24 volt 90A alternator
- Auxiliary engine stop button
- Air heating system for a trouble-free cold start
- NMEA2000 Converter (Optional)
- 2 Pole system (Optional)

Cooling System

- Gear-driven seawater pump
- Seawater-cooled intercooler, heat exchanger
- Auxiliary connector for cabin heating
- Corrosion resistant material for seawater circuit
- Easily accessible rear mounted sea-water pump

Exhaust System

- · Coolant cooled exhaust manifold
- Cast iron exhaust pipe
- WGT (Waste Gate Turbocharger)

Instrument Box Assembly



- Engine self-protection and diagnosis
- Displays CAN information
- Displays engine diagnostic error codes
- Audible alarm and control lamps
- Idle & PTO rpm adjustable switch

Air Inlet system

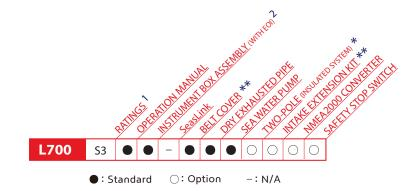
- Reusable air filter
- Intake Extension Kit(Optional)

Emissions

- IMO NOx Tier II
- EPA Tier III (TBD)

Type Approval

RINA Classification Society



1. RATINGS

S3 LIGHT DUTY COMMERCIAL

2. INSTRUMENT BOX ASSEMBLY includes EOI BOX, RPM GAUGE and WIRING HARNESS

To find out more about configurations and accessories available, please contact your nearest Hyundai SeasAll network.

^{*} Factory-installed option

^{**} Standard or optional depending on market.

🝠 HYUNDAI SEASALL



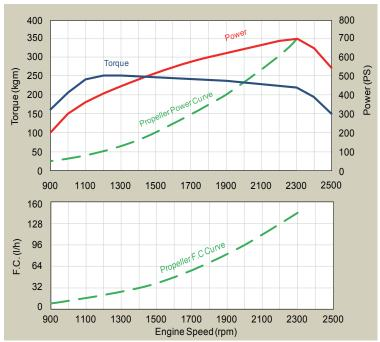
(mm)



Specifications

Engine type	L700
Propulsion system	Shaftdrive & Waterjet
Engine Duty Rating	Light Duty(S3)
Configuration	4-Stroke, 24-Valve OHC WGT with Intercooler, Fresh Water Cooling
Output [PS (kW)]	700 (515)
Rated rpm	2,300
Cylinders	In-line 6
Displacement [cc]	12,736
Bore X Stroke [mm]	130 X 160
Compression Ratio	16 : 1
Max. Torque @ rpm	245kg·m @1,200rpm
Injection System	Electronic Unit Injector (EUI)
Alternator	24V-90A
Engine Diagnostics	YES
Fuel Consump.[L/h]	143.4
Dry Weight [kg]	Approx. 1,320
Flywheel	SAE 14
Flywheel Housing	SAE 1

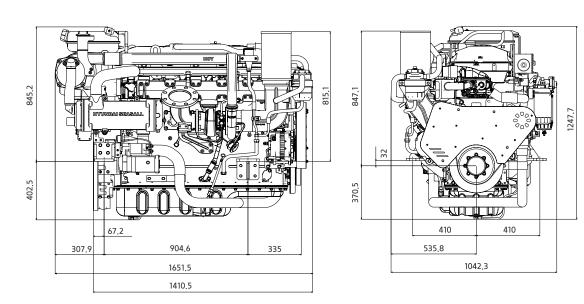
Performance Curves



Dimensions

NEW THINKING, NEW POSSIBILITIES

HYUNDAI SEASAL



Hyundai SeasAll Co., Ltd. / 124, Jeongoksandan-ro, Seosin-myeon, Hwaseong-si, gyeonggi-do 18554 Korea / Tel : +82-70-8620-8032 seasall.info@hyundai-seasall.com / Issued May 2018. Copyright © 2014 Hyundai SeasAll Co., Ltd. All Rights Reserved.